Product data sheet

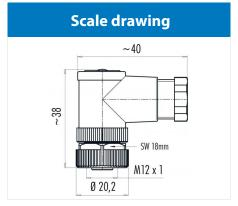
Automation technology - sensors and actuators

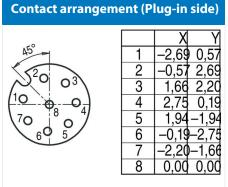


Product description M12-A female angled connector, Contacts: 8, 6.0 - 8.0 mm, not shielded, screw clamp, IP67, UL

Area M12-A series 713
Order number 99 0486 52 08

Illustration





You can find the component part drawing and assembly instructions on the next page.

Technical data

General values

Connector design
Connector locking system
Termination
Wire gauge (mm)
Wire gauge (AWG)
Cable outlet
Upper limit temperature
Lower limit temperature
Customs tariff number
Packaging Unit

Cable data

Approval 1

female angled connector screw screw clamp max. 0.50 mm² max. 20 6.0 - 8.0 mm 85 °C - 40 °C 85369010

UL

50

Electrical values

Rated current (40 °C) 2 A Rated voltage 30 V Rated impulse voltage 800 V Pollution degree Overvoltage category Ш Insulating material group $> 10^{8} \, \Omega$ Insulation resistance EMC compliance not shielded Degree of protection Mechanical operation > 100 Mating cycles

Material

Contact material Contact plating Contact body material Housing material REACH SVHC CuZn (brass) Au (gold) PA PA CAS 96-45-7 (Imidazolidine-2-thione) CAS 7439-92-1 (Lead)

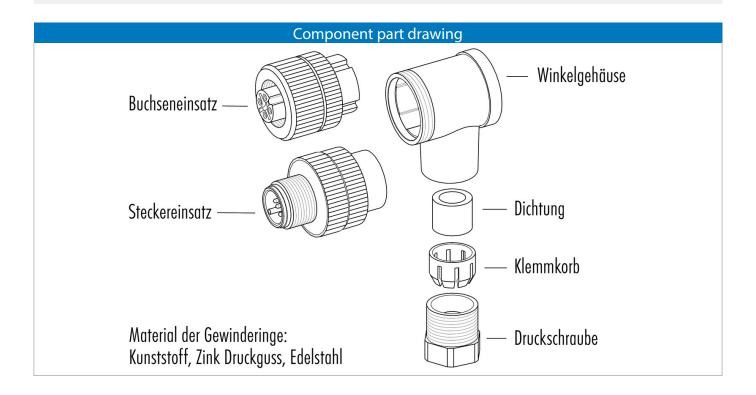
Product data sheet

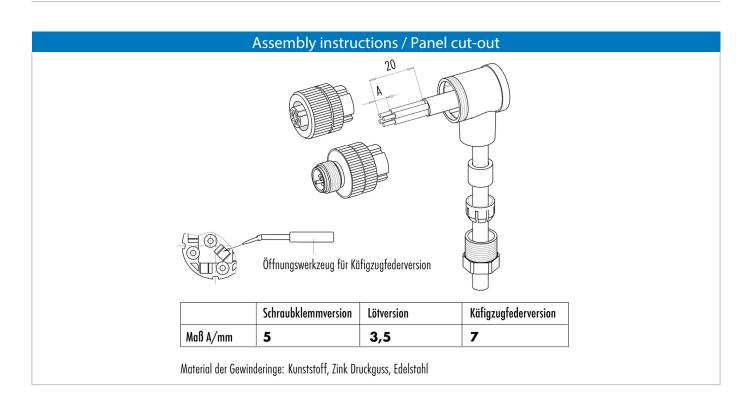
Automation technology - sensors and actuators



Product description M12-A female angled connector, Contacts: 8, 6.0 - 8.0 mm, not shielded, screw clamp, IP67, UL

Area M12-A series 713 Order number 99 0486 52 08





Product data sheet

Automation technology - sensors and actuators



Product description M12-A female angled connector, Contacts: 8, 6.0 - 8.0 mm, not shielded, screw clamp, IP67, UL

Area M12-A series 713
Order number 99 0486 52 08

Security notices

The connectors are designed for use in plant, control system and electrical equipment. The end user is responsible for checking whether the connectors are suitable for use in other applications.

Connectors with degree of protection IP 67 and IP 68 are not suitable for use under water. When used outdoors, the connectors must be separately protected against corrosion. For further information about IP degrees of protection refer to 'Technical support' in the Download Centre.

To lock the cable connector to the equipment connector, the threaded ring is tightened until it is 'finger-tight' (approx. 50 cNm).

